# BUSINESS CLASS BUSINESS PICKUP.

GROCERY STORE

GROCERY STORE

1511711

S-CAB



ISUZU DAMAN



# CLEANER AND GREENER



**Low 6.3m turning radius** To access even the narrowest of roads.





**Powerful & proven engine with VGS technology** For unbeatable performance.



STAGE 2

\*Cumulative data for all the generations put together.




**Refined 5-speed gearbox with overdrive** For precise and smooth drivability.



Aerodynamic design For stability and lower NVH.



# THE ONE YOU CAN DEPEND ON.



**High tensile steel body** Provides superior strength and ruggedness for the long run.



**iGRIP Platform** Modern, new generation platform for high performance.

**Stronger suspension** Heavy duty suspension that provides optimum load carrying capability.



**Protective all-round electro deposition coating** Prevents rusting and provides long-lasting performance.



**Tested for over 40 LAKH km**<sup>#</sup> Making the D-Max S-Cab an extremely reliable product.

#40 LAKH km is the sum of distance covered under various test conditions in multiple vehicles.





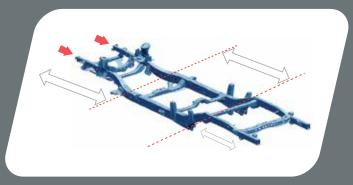
#### **Graphite coated pistons** Extends engine life by preventing wear and tear during cold starts.

### TOWARDS YOUR GOALS, SAFELY.

SUZU BANAN

ISUZU

S-CAB





Collapsible chassis with crumple zones

Provides more safety to occupants during front and rear collisions.

**Cross-car front beam and side-door intrusion beams** Provides added safety from front and side impacts.



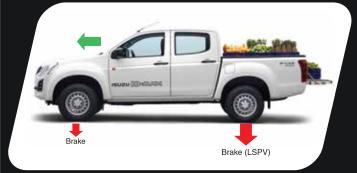
**Collapsible steering column** Added safety for the driver in the event of a frontal collision.



**Efficient braking system** With 26.6 cm brake boosters, ventilated disc and twin pot calipers.



**Underbody protection kit** Steel skid plate and engine bottom guard to safeguard the key vehicle aggregates.



#### LSPV (Load Sensing Proportioning Valve)

An intelligent braking system that corresponds to the load and reacts accordingly preventing wheel skidding.

# MAKES A TOUGHJOB EASIER.







Front independent double wishbone suspension Heavy duty suspension for superior comfort and unmatched on-road durability.



**6-way adjustable driver seat** Customizable support for the driver's comfort.



**Powered windows with driver auto-down** Automated convenience for the driver and the passengers.



Large wheels (40.64 cms.) with tubeless tyres For better comfort and safety.



AC with blower, heater, dust and pollen filter Maximum comfort for all passengers.

## ALWAYS READY TO GOAGAIN.



Central Locking System More control for the driver.



Multiple storage spaces More space while on the go.

ISUZU



**Rear 60:40 tip-up seats** Fexibility to create extra cargo space.





Large cargo bed A 2.2 m<sup>2</sup> load deck that can efficiently carry all your load.



Dual position tailgate handle Facilitates easy opening during loading and unloading.



Large ORVM with casing Ensures no change in mirror position even after folding.

Disclaimer: Accessories shown are not part of the standard equipment

#### THE NEW ISUZU D-MAX S-CAB. NOW BETTER THAN EVER.

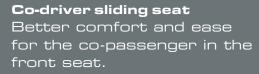


Multi-Information Display (MID) Advanced MID gives driver information about vehicle performance parameters. Odo meter, Speedometer, digital speed read out, instant mileage and average mileage, ambient temperature, elapsed time, current fuel range, DPD level indicator, AdBlue level indicator. Car like electroluminescent Instrument cluster





**Rear parking sensor** For maximum ease of parking.





**High mount stop lamp** Extra precaution for the vehicle approaching from the rear.



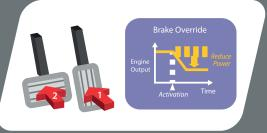
High contrast and stylish instrument cluster

Modern instrument cluster providing optimum visibility during day and night.



Variable speed Intermittent Wipers

Interval between wiper sweeps can be adjusted within a range of approximately 1.5 to 15 seconds. Better visibility during driving in rainy conditions. Enhanced safety



**Brake Override System** An intelligent system that reacts to panic braking of the vehicle, even when the accelerator is pressed with the brakes.

## FOR EVERY ROAD EVERY LOAD

Interior Contractor





Event Manager

Architect

### UNLEASH POTENTIAL, DRIVE SUCCESS

### VEHICLE HEALTH REPORT



Vehicle operation type



**Fuel Economy** 



Vehicle Operation conditions



Accelerator pedal operation

\*Equipped with Vehicle Health Report Tracker Feature

#### **SPECIFICATIONS AND FEATURES**

Model	S-CAB 2WD HR	S-CAB 2WD CBC HR	
Engine			
Туре	4 Cylinder, Common Rail, VGT Intercooled Diesel		
Cubic Capacity	2499 cc		
Engine Max Power	58 kW/78 hp @ 398 rad/s (3800 rpm)		
Engine Max Torque	176 Nm @ 157 - 251 rad/s (1500 - 2400 rpm)		
Emission level	Bharat Stage 6 Stage 2		
Transmission			
No. of speeds	5 Speed		
Shift Type	Manual		
Suspension			
Front	Double Wishbone, with Coil Springs & stabilizer		
Rear	Semi-Elliptic Leaf Spring		
Wheel			
Wheel Rim Size	16 x 6.5J-33		
Tyre Size	205R16C		
Tyre Type	Radial Tubeless		
Brakes and Steering			
Brake Type	Hydraulic Brake with large booster (26.67 cm) and LSPV		
Front Brake	Ventilated Disc with Twin Pot Caliper		
Rear Brake	Drum		
Steering Typre	Hydraulic Power Assist with Tilt Adjustment		
Dimensions			
Overall Vehicle (LxWxH)	5200 mmx1860 mmx1780 mm	5045 mmx1860 mmx1780 mm	
Wheelbase	3095	mm	
Cargo Deck Inner (LxWxH)	1485 mmx1530 mmx465 mm	-	
Turning Circle Radius	6.3 m		
Capacity			
Fuel Tank	55 litre		
DEF Tank	14.7 litre		
Seating capacity	D+4		
Weight			
Payload	995 kg	-	
GVW	2850 kg	2850 kg	
Kerb Weight	1855 kg	1740 kg	

COMFORT AND CONVENIENCE	
Improved Rear Seat Recline Angle for enhanced comfort	
Power Steering with Tilt Adjustment	
Air Conditioner with Heater	
Dust & Pollen Filter	
Seat-belt Height Adjuster	
Inner & Outer Dash Noise Insulation	
Moulded Roof Lining	
Clutch Footrest	
Advanced Electroluminiscent Multi Information Display console	
ORVMs with Adjustment Retention	
Roof Assist grip for Co-driver	
Fabric Seats	
Co-driver seat sliding	-
Carpet Floor Cover	
Sun Visor for Driver and Co-driver	1
Gear Shift Indicator	
UTILITY	
12V Mobile Charging Point	
Retractable Cup and Coin holders on Dashboard	
Door Trims with Bottle Holder and Pocket	
Twin Glove Box	
Centre armrest with storage space	
2 Speakers with pre-wiring	
Antenna	
SAFETY AND SECURITY	
Hydraulic Brake with large booster (26.67 cm) and LSPV	Rear Parking Assist System
Ventilated Front Disc Brake with Twin Pot Caliper	Warning Lights & Buzzers
Brake Override System	ELR Seat Belts
Chassis & Cabin with Crumple Zones	Child lock on rear doors
Cross Car Front Beam	Tubeless Tyres
Door Side Intrusion Beams	
Steel Skid Plate	
Collapsible Steering Column	
Variable Intermittent Windshield Wiper	
Day & Night IRVM	



shown owing to limitations in Model series ISUZU D-MAX S-CAB comply to Bharat Stage 6 Stage 2 norms. Date of going to print – 07th April, 2023

change/modify elements of vehicle specifications and equipment/accessories. Actual vehicle colours in the brochure may vary from those

)23

\*CONDITIONS APPLY

Monday - Friday





1922 WOLSELEY MODEL A-9



**1961** 



**1963** 



**KB/FASTER** 



1979

FASTER-RODEO 4WD



2002

**ISUZU S-CAB** 

2020 BS6 FACELIFT LAUNCH

ISUZU MOTORS INDIA PRIVATE LIMITED

9<sup>th</sup> Floor, Prestige Centre Court - Office Block, Nexus Vijaya Mall, No. 183, N. S. K Salai, Vadapalani, Chennai - 600 026, Tamil Nadu, India. Toll Free No.: 1800 4199 188

2016 ISUZU S-CAB LAUNCHED (MADE IN INDIA)

# 2023 BS6

